
ENKA SUSTAINABILITY GUIDELINE FOR TENANTS





ENKA Real Estate companies strives to minimise negative environmental impact and has therefore introduced sustainability practices within the company's objects, paying particular attention to the effective and responsible use of energy, water and waste reduction.

This guideline, developed for tenants, aims to identify and incorporate effective and cost-reducing methods that will bring value both to businesses and the planet.

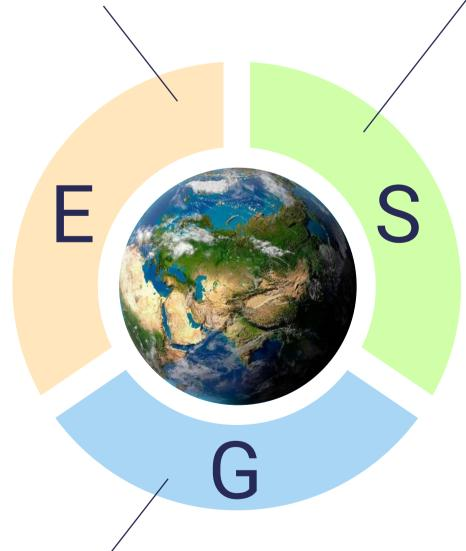
In compliance with sustainability commitments, ENKA Real Estate prioritises the following goals:

- CO₂ emissions reduction
- efficient consumption of resources
- enhancement of energy system management
- decrease of the amount of waste produced

Read more about our 2030 goals on https://www.enka.com/sustainability/sustainability-targets/

ENVIRONMENTAL

- The principle of responsible and efficient use
- Promotion of environmentally safe products and solutions
- Renewable energy and waste treatment



SOCIAL

- Establishing responsible approach towards social communities and conscious attitude to life quality
- Improving working environment and employee motivation
- Providing equal growth opportunities

ETHICS & COMPLIANCE

- Sustainable business development
- Ongoing quality improvement
- Ecology-oriented investments in development and production





The purpose of the guideline

This guideline will assist tenants in following the principles of sustainable development, get acquainted with the ESG* agenda and evaluate the impact of their activities on the environment and society.

Recommendations provided by ENKA Real Estate will help tenants use the rented premises and common areas with regard to environmental impact, care for their employees and visitors as well as to reduce their operating costs by means of the efficient use of resources.

How to use this guideline

The guideline comprises the following sections:

- Energy
- Water
- Waste
- Materials
- Social&Health

The recommendations provided in these sections will guide you in taking further action.

CURIOUS FACTS:

- 1. Passive design strategies, such as using vegetation and setting up HVAC** systems, reduce cooling requirements within a building by 30%.
- 2. Using water-saving plumbing cuts water bill by more than 35%.
- 3. Presence detectors with a timer save up to 25% in operating costs for heat and electricity.

The benefits of following the points:



\$ - reducing costs
 - beneficial effect on human health
 - taking care of the planet



^{**}HVAC - Heating, Ventilation, & Air Conditioning



^{*}ESG – Environment, Social, Governance




Reconstructing facilities or designing a new interior is an excellent opportunity to adjust energy and water consumption, reduce harmful emissions into the atmosphere as well as operating costs.

Make the most of the natural lighting by thoroughly arranging workplaces and meeting rooms Use low partition walls between workplaces to allow light to pass effectively inside	\$ &
Choose higher energy efficiency class when buying your equipment Use LED lamps, as they are approximately 40% more efficient compared to fluorescent ones Reduce the lighting density to 8 W/m² Zone the lighting to turn off the light where it is not needed Use light regulators to dim the lighting during daytime hours Set the lighting to turn off automatically, for example using a light sensor, a motion sensor or a time relay Avoid active use of lighting fittings near cooling systems to reduce energy consumption for cooling	\$
Arrange shading in the rooms to reduce heating in the summer Avoid conflicts between heating and cooling systems Reduce unjustified heat and cold losses , address this issue with your building managers, and optimise the operation of the systems Conduct an energy audit to identify sources of unsustainable energy consumption, including checking your energy bills When the construction works are over, set up your HVAC * systems to optimise energy consumption and ensure comfort in the premises	\$

^{*} HVAC – Heating, Ventilation, & Air Conditioning





Water is crucial for socio-economic development, healthy ecosystems and human life. It is the most important link between the climate system, society and environment, therefore its preservation is at the heart of the principles of sustainable development.

Identify the activities with high water demands. This will give you an understanding of
how to reduce the consumption

Regularly monitor water consumption to understand the dynamics of water discharge. This will help to determine the necessary measures to reduce water consumption



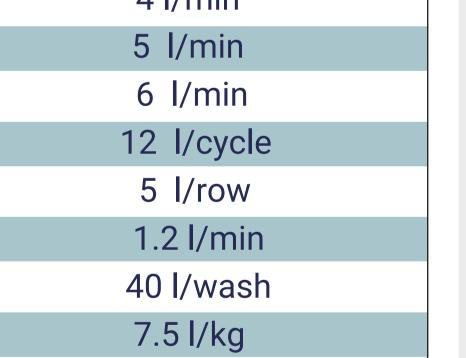
Use aerators for faucets and water-saving plumbing (preferably labelled "WaterSense") with low water consumption, precisely:

Equipment
double flush toilets
taps in shared toilets
taps in the kitchen
shower heads
household dishwashers
commercial dishwashers
urinal
household washing machines
commercial washing machines

Consumption*
4/21
4 l/min
5 l/min
6 l/min
12 l/cycle
5 l/row
1.2 l/min
40 I/wash
7.5 l/kg

Install passive infrared presence sensors (PIR) to cut the water supply when the premises are not in use

Install a water leak detection system that reports a leak or independently blocks the water at the leak site




* According to the best international standards of real estate certification BREEAM In-Use International Commercial V6









The return of recycled waste back to the economic system contributes to a circular economy, reduces the need for primary resources, which are increasingly difficult to extract, and also reduces the negative consequences of excessive waste generation, such as landfills, air, water, and soil pollution, and climate change due to the large amount of greenhouse gases emitted.

When moving out, provide access to materials that can be reused by the new tenant

ENKA
Real Estate



The term "Sick Building syndrome" is officially recognized by the World Health Organization. This concept includes a wide range of symptoms caused by the presence of chemicals, allergens and microorganisms in buildings constituting a part of the environment. Proper operation of the premises, careful and rational selection of materials used for interior design minimises the incidence of sick building syndrome and contribute to the well-being of employees.

When finishing, use materials that do not contain VOCs* or have a minimum amount of
VOC contents. These materials use eco-labels such as EcoMaterial, Green Label Plus,
Greenguard, Benchmark VOC Green Building Product, Blue Angel, eco-INSTITUTEI, M1,
EMICODE EC1/ EC1plus, GUT, French VOC emissions labeling (A/A+), etc.
Purchase legally harvested and traded timber and timber-based products from FSC**-
certified or certified by "Lesnoi Etalon" suppliers
Use materials that have an EPD*** - Type III Environmental marking valid at the time of
purchase (GOST R ISO 14025)
Use materials consisting recycled components, or reuse previously used materials
Use regional materials - this will help you to reduce air emissions from transportation
and to support the local economy by choosing local products
Provide durable, wear-resistant and easy-to-care surfaces and materials. This will help
to optimise material consumption during the operational stage and reduce repair costs
Take i nventory and create a database on the materials used,
use standard materials
Reduce the use of PVC, paying particular attention to floor coverings, blinds, cladding,
finishing, window frames
Do not use composite wood products or make sure they have a low
emission level (E1 limit****)
Provide for the use of cleaning products that are biodegradable, non-toxic and do not
contain phenolic compounds or non-volatile solvents

^{*} VOC – volatile organic compounds

^{***} EPD (Environmental Product Declaration) – an environmental declaration is a document containing information about the environmental aspects of products or services provided, taking into account their life cycle **** E1 – formaldehyde emission class



^{**} FSC – certification system for the purchase, processing, labelling and sale of forest products



A green office contributes to the preservation of the environment and the health of employees and is also an opportunity for the company to establish itself as an environmentally oriented, responsible business that complies with international environmental standards and participates in achieving sustainable development goals.

Organise a place for physical activity that will help employees relax during the day, stay focused and work more efficiently	
Organise a well-insulated recharge room that will provide space to take a break in a quiet environment	⊗
Provide your employees with free access to drinking water	
Replace junk food vending machines with healthy alternatives	
Promote conscious consumption , separate waste collection and recycling, awareness to resource usage, and healthy lifestyle through accessible information and activities	
Use a soap foam dispenser instead of a liquid soap	ES
Use paper towels, office and toilet paper made from recycled materials, place recommendations to use one paper towel per use	
Organise the eating spaces that contain a microwave, a kettle, a refrigerator and a dishwasher	⊗
Choose loose tea over tea bags, and reusable cutlery over disposable	ES)
Think about how cleaning will be carried out in hard-to-reach places - the upper parts of rooms with high ceilings, atriums, glazed facades	
Check if the air supply volumes are compliant with the norms for the actual number of people	\otimes
Conduct regular surveys of employees about aspects they find underdeveloped or what initiatives they would support and consider important	





Motivate employees to walk more , including stairs, hold contests for the maximum number of steps taken per month	<i>Q</i>
Encourage employees to use alternative transport (bicycles, scooters, public transport, car sharing or carpooling with colleagues)	(\ \ \ \ \ \ \ \ \ \ \ \ \ \ \ \ \ \ \
Respect human rights (colleagues, clients, all people with whom you interact) and eliminate adverse consequences in case of violations	
Support social entrepreneurship projects, charitable ENKA programs and vulnerable groups or take the initiative yourself	ॐ
Create and maintain training and development programs for employees of your company and contractors, as well as employees of suppliers and other people with whom you interact	
Support small local businesses through local procurement or services	E
Provide and promote activities and other appropriate forms of assistance relating to environment accessibility for disabled persons	⊗

We encourage our tenants to adhere to the recommendations stated in this document. However, we do not provide any guarantees regarding the use, results or success of incorporating the practices. If necessary, the tenants can consult their experts about the implementation of sustainability initiatives.

These guidelines do not override or enable tenants to violate the lease agreement.



THANK YOU FOR YOUR ATTENTION!

